

DX50 - DX30 **DX**, your spreading in 2 letters SULKY DX3C+

A new generation for...

- Increased comfort
- Increased accuracy
- Higher capacity
- More spreading widths




Contents


DX20: simplicity to the smallest detail	4/5
• DX20+: in addition to accuracy, you have capacity	6/7
• DX30: It has everything to please!	
• DX30+: always doing more for you	
Weighing together with Profitability	
STOP&GO: Simple and intelligent Right/Left shut-offs!	
Choice of weighing control: VISION or ISOBUS	
MY FERTITEST: you provide the grain, we'll provide the correct settings!	
• FERTIWAY, Sulky's width control: often copied, never equalled	
TRIBORD 2D: say goodbye to headaches for border settings!	
Long-lasting protection	
Equipment dedicated to your daily life	
Characteristics	
Characteristics	4



Features that will make your life easier!



Linkage pins



Stainless steel bottom and twin oscillating rate regulator



Emptying chute and calibration test

44 When everything becomes simple and useful

CALIBRATION TEST: NOW YOU CAN FINALLY APPRECIATE THE SIMPLE THINGS!

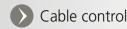


Once the chute is in place, simply cover the distance indicated on the scale then weigh the result obtained. This same scale will then give you the right settings for the shutters.

- Maximum accessibility
- Quick assembly chute...no tools needed
- No difficult procedures. Simple steps all the way

TWO SHUTTER CONTROLS FOR YOUR COMFORT







Hydraulic controls with 2 single acting valves



New easy-to-read graduated sectors for an application rate to the nearest kg

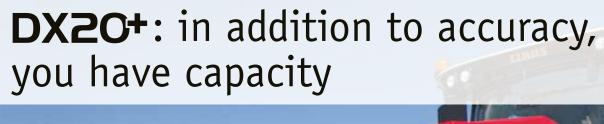


Level and angle indicator for late spreading



Central stainless steel 1/2 width border deflector

DX50 - DX30







Stainless steel bottom and twin oscillating agitator



Emptying chute for calibration test



New easy-to-read graduated sectors for an application rate to the nearest kg



Level and angle indicator for late spreading



Central stainless steel 1/2 width border deflector

SHUTTER CONTROLS MADE JUST FOR YOU

Hydraulic controls



Electric controls



Hydraulic controls + electric regulation proportional to forward speed



- Static calibration test using the VISION control box
- ◆ Comfort and accuracy thanks to the DPAE*
- Application rate adjustment in increments of 10%



More than 2.20 m of usable width... You've got room!

- ♣ Up to 2100 litre capacity
- Reduction in the number of loads
- Optimisation of the time devoted to spreading





Clevis linkage



Stainless steel bottom and twin oscillating rate regulator



Level and angle indicator for late spreading



TRIBORD 2D: border device controlled from the cab



New easy-to-read graduated sectors for an application rate to the nearest kg



Weighing is not reserved for just high capacities 77

PRATICAL solution



Hydraulic controls for instant opening/closing

COMFORT solution



Flectric controls
for intuitive shutter
management

PERFORMANCE option NON ISOBUS



for perfect finishes in your triangular areas and turns at the end of the field (controlled automatically when used with GPS). A simple and economic solution.

HIGH PERFORMANCE option 1 ISOBUS / SULKY QUARTZ CONSOLE



Isobus / Sulky Quartz Console
WPB Isobus weighing with the option of
control, right/left cut-off, Stop&Go and
dose modulation by GPS

(Check that relevant licenses on the console are activated in advance)

ACCURACY solution



Hydraulic controls + electric regulation proportional to forward speed (DPAE with or without weighing)

for indisputable application rate accuracy

HIGH PERFORMANCE option 2 ISOBUS / ISOBUS TERMINAL



Isobus / Sulky Quartz Console
WPB Isobus weighing with the option of
control, right/left cut-off, Stop&Go and
dose modulation by GPS

(Check that relevant licenses on the console are activated in advance)

DX20 - DX30

DX30+: always doing more for you!





Clevis linkage



Stainless steel bottom and twin oscillating rate regulator



Level and angle indicator for late spreading



TRIBORD 2D: border device controlled from the cab



New easy-to-read graduated sectors for an application rate to the nearest kg

Weighing is not reserved for just high capacities **77**

PRATICAL solution



Hydraulic controls for instant opening/closing

COMFORT solution



For intuitive shutter management

PERFORMANCE option NON ISOBUS



for perfect finishes in your triangular areas and turns at the end of the field (controlled automatically when used with GPS). A simple and economic solution.

HIGH PERFORMANCE option 1 ISOBUS / SULKY QUARTZ CONSOLE



Isobus / Sulky Quartz Console
WPB Isobus weighing with the option of
control, right/left cut-off, Stop&Go and
dose modulation by GPS

(Check that relevant licenses on the console are activated in advance)

ACCURACY solution



Hydraulic controls + electric regulation proportional to forward speed (DPAE with or without weighing)

for indisputable application rate accuracy

HIGH PERFORMANCE option 2 ISOBUS / ISOBUS TERMINAL




Isobus / Sulky Quartz Console
WPB Isobus weighing with the option of
control, right/left cut-off, Stop&Go and
dose modulation by GPS

(Check that relevant licenses on the console are activated in advance)

DX20 - DX30

| Weighing together with Profitability



Double weighing frame... ...with 10 T sensor + 4 spring blades

EXTREME ACCURACY AND MAXIMUM RELIABILITY

ISOBUS



OR

NON ISOBUS




- Say goodbye to repeated calibration tests!
- Fertiliser savings from 5 to 10%
- Weighing information displayed in the cab
- Integrated inclinometer for an accurate measurement on slopes and banks

Sulky Quartz 800 Console or another Isobus-compatible console.



Simple and intelligent Right/Left shut-offs!



With STOP&GO technology, this will never happen to you!

Premature shutter opening!

In the cab, STOP&GO is:



Sulky Quartz 800 Console or another Isobus-compatible console.



The VISION control box and its remote control



La barre de guidage SULKY MATRIX 570

Your advantages with STOP&GO:

- Say goodbye to approximate closing and reopening of shutters, the GPS handles it all!
- Additional fertiliser savings
- Substantial reduction in the risks of lodging
- Continuous viewing of the weighing and guiding

Control: choice of Vision or Isobus

Weighing or Stop&Go functions can be controlled either in non-Isobus mode with the Vision console or in Isobus mode with the colour touch-screen Sulky Quartz 800 console.

If you are already equipped with an Isobuscompatible console, you can connect your DX 30+ spreader to your Isobus using a simple Isolink converter.



Available features:

■ SPREADING MENU/HOME

- ✓ Product selected
- Programmed application and current application
- Quantity remaining in the hopper
- **✓** Border spreading mode
- **▼** Rate modulation

INFORMATION MENU

- Surface area covered
- Tonnage spread
- The surface area or distance to be covered with the remaining product in the hopper
- Entry to the recording modules for the fields in which the fertiliser is being spread

SETTINGS MENU

- Database for many fertilisers
- Physical parameters of the fertilisers



Without forgetting:

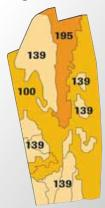
"GPS READY" Accurate farming WITHOUT additional cost.

The VISION control box combined with its GPS antenna knows how to automatically modulate

the application rate using referenced geo maps.

2 considerable advantages:

- No need for an additional control box
- A multitude of compatibility with mapping software (AGRIMAP, FARMWORKS, CERELIA, BGRID, SMS Ag Leader, etc.)





Create an account on our website and save your settings with «My Fertitest»

- Constant updating
- Service available 24/7
- More than 700 fertilisers listed
- A "close search" will give you the settings suitable for a fertiliser that is not listed (use of the granulometer optional)

Find My Fertitest on www.sulky-burel.com

Access FERTITEST
wherever you are with
your Smartphone and the
QR code installed on your
machine's hopper:



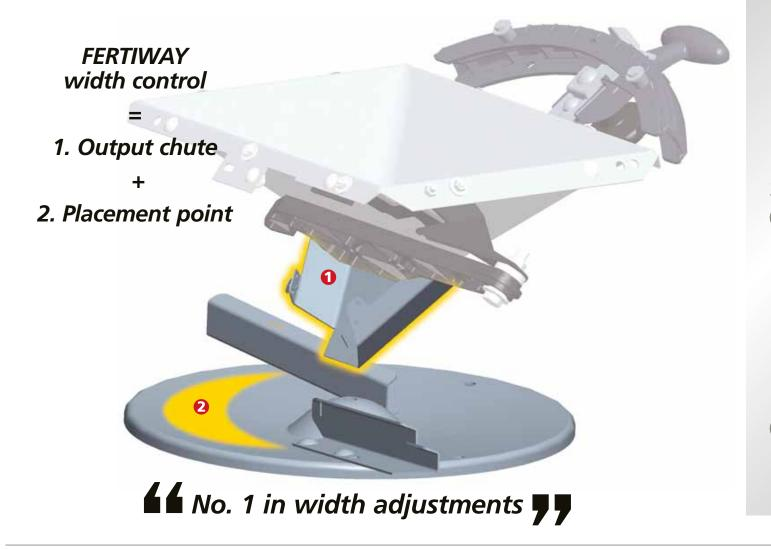


FERTITEST as seen on the site www.sulky-burel.com

DX20 - DX30

FERTIWAY

Sulky's width control: often copied, never equalled...



SULKY, NUMBER 1 AT THE PLACEMENT POINT WITH FERTIWAY

Developed on the DPX range and perfected on the DX range, FERTIWAY width control by modification of the placement point by using an output chute is the benchmark in centrifugal spreading.

1. Output chute:

- Fertiliser is accurately positioned on the disc without alteration
- Angled chute = acceleration of the fertiliser without constraints via the "toboggan effect"


2. Placement point:

Essential device for guaranteeing large widths



Sulky are the 1st manufacturer to have worked on the placement point on the CEMIB rotating test bench

- ♣ Ultra-simple width setting:
 - without modification to the disc rotating speed
 - without touching the blades



Graduated sectors have been revamped for increased clarity and improved accuracy:

- ◆ Width settings without the risk of error
- Full visibility of the graduations regardless of the number of hectares spread

PROVEN ACCURACY with 100% coverage



NPK (21-3-10) density > 0.9 in 28m of working width

Angled shutters, the detail that makes ALL the difference

- Total emptying for ZERO «dead» volume
- No sensitivity as to the fertiliser load in the hopper
- Instant opening/closing with no blockage possible





Fertilise your borders instantly without getting off the tractor!

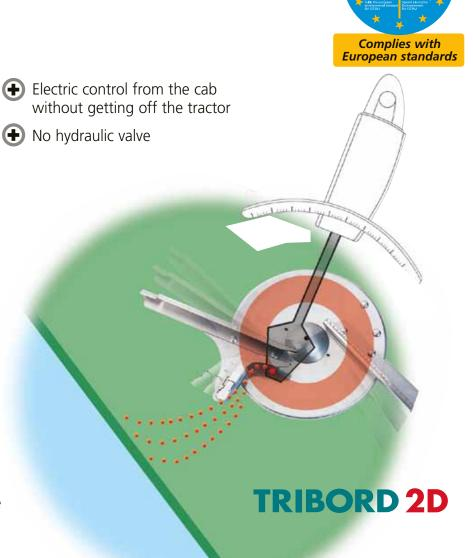
1. 100 % électric



2. Zero granule damage



- Always in the logic of modifying the placement point
- No alteration of your fertiliser and ZERO dust contrary to a deflector



OTHER SOLUTIONS FOR BORDERS



ECOBORD: a special stainless steel blade to be attached without tools on the right hand side disc



"Half-width" quick-assembly all stainless steel deflector, no tools needed

DX20 - DX30

| Long-lasting protection...

10 steps and 3 protective coats using cataphoresis



Cataphoresis is:

Electroplating of paint on the part via dipping

✓ An even coat of anti-corrosion finishing

Complete protection even in recesses

Long-lasting protection





Second anti-corrosion coat and top coat

...for impeccable machines over time!





| Equipment dedicated to your daily life

Only on DX20/DX20+







Only on DX30+



Cover with skylights for perfect visibility of the fertiliser from the windows



Widened hopper extension for a usable width of 2.80 m (Optional)

Only on DX30 / DX30+



Rolling parking frame (Optional)



Ground support stands to facilitate hitching/unhitching (Optional)

On ALL models



Folding hopper cover (Optional)



Straight hopper extension (Optional)



Sulky granulometer (Optional)




Anti-compaction baffle for zero compaction for crystallized ammonium sulphate and rye grass (Optional)



Overlap checking kit and granulometer (Optional)




Lighting system
- optional on DX20 and DX20+
- standard on DX30 and DX30+



Calibration test kit including chute, bucket and scale

- optional on DX20 and DX20+
- standard on DX30 and DX30+



- optional on DX20 and DX20+ - standard on DX30 and DX30+

Characteristics

DX20

Working width	9 - 18 m		
Hopper capacity (level)	900 l	1 500 l	
Overall width	2,29	9 m	
Loading dimensions	1,23 >	< 2,21	
Loading height	0,91 m	1,12 m	
Weight (indicative)	300 kg	340 kg	
Payload	1 500 kg		

DX30

Working width		12 -	36 m	
Hopper capacity (level)	900 l	1 500 l	2 100 l	2 700 l
Overall width		22	9 m	
Loading dimensions		1,23	x 2,21	
Loading height	0,90 m	1,10 m	1,30 m	1,50 m
Weight (indicative)	310 kg	350 kg	390 kg	430 kg
Payload		2 70	00 kg	



Working width	12 - 24 m				
Hopper capacity (level)	900 l	1 500 l	2 100 l		
Overall width		2,29 m			
Loading dimensions		1,23 x 2,21			
Loading height	0,91 m	1,12 m	1,32 m		
Weight (indicative)	305 kg	345 kg	385 kg		
Payload		2 100 kg			



verall width 2,48 m 2,98 m vading dimensions 1,23 x 2,40 1,23 x 2,80 vading height 1,06 m 1,27 m 1,29 m 1,43 m	Working width		12 -	36 m	
vading dimensions 1,23 x 2,40 1,23 x 2,80 vading height 1,06 m 1,27 m 1,29 m 1,43 m reight (indicative) 305 kg 350 kg 355 kg 400 kg relight (indicative) 3 000 kg	Hopper capacity (level)	1 500 l	2 150 l	2 350 l	3 000 l
ading height 1,06 m 1,27 m 1,29 m 1,43 m eight (indicative) 305 kg 350 kg 355 kg 400 kg yload 3 000 kg	verall width	2,48 m 2,98 m		18 m	
eight (indicative) 305 kg 350 kg 355 kg 400 kg	ading dimensions	1,23	x 2,40	1,23 >	(2,80
yload 3 000 kg	pading height	1,06 m	1,27 m	1,29 m	1,43 m
,	Veight (indicative)	305 kg	350 kg	355 kg	400 kg
u a in 2 lette	yload	3 000 kg			
oreading III 2 188		u core	adin	g in 2	lette

SULKY

Les Portes de Bretagne - P.A. de la Gaultière 35220 CHATEAUBOURG France

Tel.: (33) 02 99 00 84 84 • Fax: (33) 02 99 62 39 38

E-Mail: info@sulky-burel.com

The drilling and spreading specialists

Postal address:

SULKY-BUREL - CS 20005, 35538 NOYAL SUR VILAINE CEDEX, France

www.sulky-burel.com

